# Û

## MAHARASHTRA STATE BOARD OF TECHNICAL EDUCATION, MUMBAI

# TEACHING AND EXAMINATION SCHEME FOR POST S.S.C. DIPLOMA COURSES

COURSE NAME: DIPLOMA IN INSTRUMENTATION/ DIPLOMA IN INSTRUMENTATION & CONTROL

**COURSE CODE: IS/IC** 

DURATION OF COURSE: 6 SEMESTERS WITH EFFECT FROM 2012-13

SEMESTER: FIFTH DURATION: 16 WEEKS

PATTERN: FULL TIME - SEMESTER

PATTERN: FULL TIME - SEMESTER							SCHEME : G									
SR.		Abbrev	SUB		ACHI				EX	AMINA	TION S	CHEMI	Ξ			SW
NO.	SUBJECT TITLE	iation	CODE	S	CHEM	Œ	PAPER	TH	[ (1)	PR	<b>(4)</b>	OR	(8)	TW	(9)	(17500)
NO.		lation	CODE	TH	TU	PR	HRS.	Max	Min	Max	Min	Max	Min	Max	Min	(17300)
1	Computer Hardware &	CHN	17533	02		02	02	50	20					25@	10	
1	Networking β	CHN	1/333	02	-	02	02	30	20					23(0)	10	
2	Microcontroller β	MIC	17534	03		02	03	100	40	50#	20			25@	10	
3	Control Systems	CSY	17538	03		02	03	100	40	50#	20			25@	10	
4	Analytical Instrumentation	AIN	17539	03		02	03	100	40					25@	10	50
5	Process Instrumentation	PIN	17540	03	-	02	03	100	40	50#	20			25@	10	30
6	Behavioural Science \$	BSC	17075	01		02						25#	10	25@	10	
7	EDP & Project β	EDP	17066	01		02								25@	10	
8	Professional Practices - III /	PPT	17068			03								50@	20	
8	Industrial Training (Optional)**	rri	17008	1		03	1	1						50@	20	
	TOTAL					17		450		150		25		225		50

Student Contact Hours Per Week: 33 Hrs.

THEORY AND PRACTICAL PERIODS OF 60 MINUTES EACH.

Total Marks: 900

@- Internal Assessment, # - External Assessment, Wo Theory Examination, \$ - Common to all branches, #\* - Online Theory Examination,

 $\beta$  - Common to ET / EJ / EN / EX / IE / DE / EV / IU / ED / EI / MU

- \*\* Students who have done Industrial Training of four week after fourth semester examination during summer vacation will be exempted from some of the activities of Professional Practices-III of fifth Semester and Assessment of Industrial Training will be done in fifth semester under Professional Practices-III Abbreviations: TH-Theory, TU-Tutorial, PR-Practical, OR-Oral, TW-Term Work, SW-Sessional Work.
  - > Conduct two class tests each of 25 marks for each theory subject. Sum of the total test marks of all subjects is to be converted out of 50 marks as sessional work (SW).

1

- > Progressive evaluation is to be done by subject teacher as per the prevailing curriculum implementation and assessment norms.
- Code number for TH, PR, OR and TW are to be given as suffix 1, 4, 8, 9 respectively to the subject code.

**Course Name**: Electronics Engineering Group

Course Code : ET/EN/EJ/IE/IS/IC/DE/EV/MU/IU/ED/EI

Semester : Fifth for ET/EN/EX/EJ/IE/IS/IC/DE/EV/MU and Sixth for IU/ED/EI

**Subject Title** : Computer Hardware and Networking

Subject Code : 17533

#### **Teaching and Examination Scheme:**

Tea	ching Sc	heme				Examination	on Scheme	
TH	TU	PR	PAPER HRS	TH	PR	OR	TW	TOTAL
02		02	02	50	1	1	25@	75

#### NOTE:

- > Two tests each of 25 marks to be conducted as per the schedule given by MSBTE.
- > Total of tests marks for all theory subjects are to be converted out of 50 and to be entered in mark sheet under the head Sessional Work (SW).

#### **Rationale:**

Today is the age of information technology. Hence everyone is required to work on computers and internet. This subject is introduced to focus on basic working of the computer motherboard, peripherals and networking components.

Theoretical and Practical approach while studying this subject will help in understanding for troubleshooting, diagnosing computer and its peripheral related problems. Students will aware of basic concept of networking, its applications, topologies, communication media, network directing devices, protocol used, OSI reference model and TCP/IP model.

This subject will give exposure to students on computer hardware, peripherals, specifications, installation, faults and troubleshooting. Students will also be able to plan, analyze, design, install, configure, test, implement and maintain networking systems

Study of this subject will enable students to select appropriate hardware, list specifications, will identify simple to complex problems and their solutions. The subject is practical oriented and will develop the debugging skills in the students

## General Objectives.

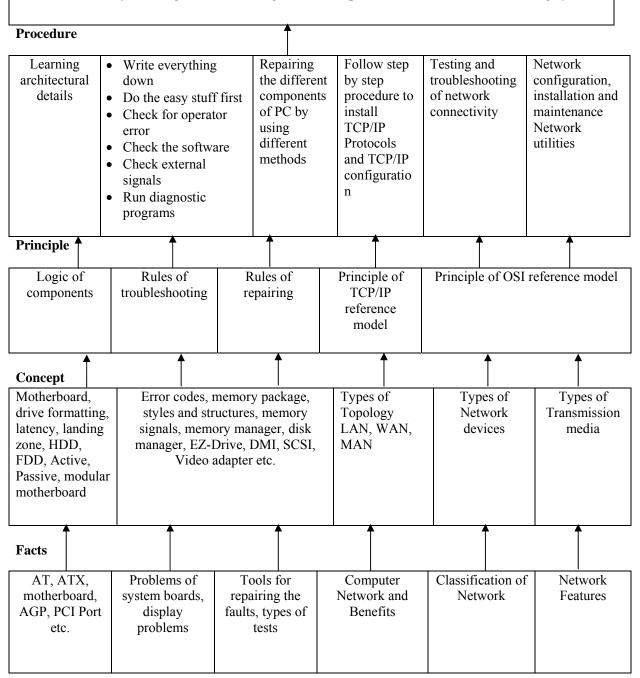
Students will able to.

- Understand principle, construction, working of computer peripherals
- Select cost effective, good quality reliable peripherals and equipment
- Identify the problem as hardware or software related.
- Identify and repair the simple faults in computer systems.
- Plan, analyze, design, install, configure, test, implement and maintain networking systems

#### **Learning Structure**

#### **Applications**

- Selection of appropriate hardware based on application
- Repair and maintenance of PC's
- Plan, analyze, design, install, configure, test, implement and maintain networking systems



# Theory:

Chapter	Topic and Contents	Hours	Marks
01	Topic 1] Motherboard And Peripherals  Specific Objectives:  Identify different components and their function on motherboard  Identify and compare storage devices  Write specifications, select appropriate monitor and compare LCD and CRT monitors  Understand principle, construction and working of peripherals  Contents:  Different types of PC configurations and their comparison,  Chipset basic, Architecture of Intel 945 G  Overview and features of ISA, PCI-X, PCI-Xpress  Overview features and types of DDR RAMs, Concept of cache memory: Internal cache, External cache (L1, L2, L3 cache), BIOS Basics  CD/DVD ROM drive: Construction, recording, comparison  LCD monitor: functional block diagram of LCD monitor, working principle, Types-Passive matrix and Active matrix. Important characteristics - Resolution, Refresh rate, Response time. Comparison of CRT display and LCD display  Construction, working & Installation of Keyboard, mouse, scanner and printer. Keyboard: Membrane and mechanical only. Mouse: Optical only, Scanner: Flatbed only, Printer: Dot matrix, Inkjet, and Laser only	10	14
02	Topic 2] Power Supply and Interfaces  Specific Objectives:  Select, identify, measure and troubleshoot power related problems  Differentiate online and offline UPS. Identify, select and use different interfaces  Contents:  2.1  Block diagram and working of SMPS, Signal description and pin diagram of ATX power supply.  UPS: Block diagram working, Types, Rating  2.2  USB features and operation, RS232: Voltages & 9 pin Signal description.	04	06
03	Topic 3] Diagnostic, Testing And Maintenance Specific Objectives:  Identify importance of preventive maintenance Realize the need of practices of preventive maintenance of peripheral Contents:  Maintenance: Preventive and passive maintenance Preventive maintenance of peripherals of PCs: Mouse, keyboard, hard disk, CDROM drive, laser printer, scanner.	04	08

	PC problems and troubleshooting, POST.		
04	Topic 4] Introduction to Networks Specific Objectives:  Classify types of networks  Plan and design network  Install, configure and use networking devices  Test and maintain networks  Contents:  Network classification: LAN, WAN, MAN. Peer to peer and client server networks  Network topology, Benefits of networks  Network cables- coaxial, UTP, STP, fiber optics their comparison and characteristics  Network standards- Ethernet, Ring, Token, wireless	06	10
	Principle, operation and function of Hubs, Switches, Routers, Bridges, Repeaters, Gateways, firewalls		
05	Topic 5] Networking devices and Reference Models  Specific Objectives:	08	12
	Total	32	50

#### Skills to be developed:

#### **Intellectual Skills:**

- 1. Identify and select appropriate peripherals
- 2. Plan schedule for preventive maintenance of computer systems and network
- 3. Test and troubleshoot the problems in computer systems
- 4. Plan, analyze, design, configure networking systems
- 5. Select different hardware and software diagnostic tools of networking.

#### **Motor Skills:**

- 1. Handling of computer system and peripherals
- 2. Assembly of computer systems
- 3. Install and testing of network components
- 4. Crimping of cables.

#### **List of Practical**:

- 1. Identity and understand different components of motherboard.
- 2. Identify & understand the different types of Keyboard, Mouse & troubleshooting procedure.
- 3. Understand different components of Hard Disks drive as a storage device & terms related to it.
- 4. Understand formatting and partitioning of Hard Disk.
- 5. Identify and Install various types of Display Adapters.

#### **Practice Exercise**

- 6. Install and understand the working of Scanner and Troubleshooting.
- 7. Install and understand the working of MODEM.
- 8. Understand the ATX Power Supply and SMPS.
- 9. Identify various types of Printer and perform Installation.
- 10. Indentify and understand different types of Network Cable.
- 11. Installation of Client Server Network in Lab. Exercise on objectives. (As an assignment)

# **Learning Resources:**

#### Books:

Sr. No.	Author	Title	Publisher
01	Mark Minasi	The Complete PC Upgrade & Maintenance Guide	Willey Publication
02	Scott Mueller	Upgrading & Repairing PCs	Pearson Education
03	Bigelow	Bigelow's Troubleshooting, Maintaining & Repairing PCs	Tata McGraw Hill
04	William Stalling	Local and metropolitan Area Networks 6/e	Pearson
05	Douglas E Comer & M S Narayanan	Computer Networks and Internet	Pearson

#### Websites:

ccna.com

ccna.com/ccna-training

learningnetwork.cisco.com

www.mcse-training.com

www.microsoft.com/learning/en/us/certification/mcse.aspx

www.intel.com/products/processor

www.intel.com/products/desktop/motherboard

www.seagate.com

www.scsisource.com

www.w3schools.com/tcpip

www.protocols.com

Course Name : Electronics Engineering Group

Course Code : ET/EN/EJ/IE/IS/IC/DE/EV/MU/IU/ED/EI

Semester : Fifth for ET/EN/EX/EJ/IE/IS/IC/DE/EV/MU and Sixth for IU/ED/EI

**Subject Title** : Microcontroller

Subject Code : 17534

#### **Teaching and Examination Scheme:**

Tea	ching Sc	heme				Examination	on Scheme	
TH	TU	PR	PAPER HRS	TH	PR	OR	TW	TOTAL
03		02	03	100	50#	1	25@	175

#### NOTE:

> Two tests each of 25 marks to be conducted as per the schedule given by MSBTE.

> Total of tests marks for all theory subjects are to be converted out of 50 and to be entered in mark sheet under the head Sessional Work (SW).

#### **Rationale:**

This subject comes under technology area. The subject is an extension of concepts covered in digital technique. 8051 microcontroller architecture, peripheral interfacing to it, assembly language programming is covered in this subject.

Microcontroller is heart of all domestic, industrial, consumer goods and other high end products. Automation in every field of life is being used and microcontroller is inbuilt element of these systems and devices.

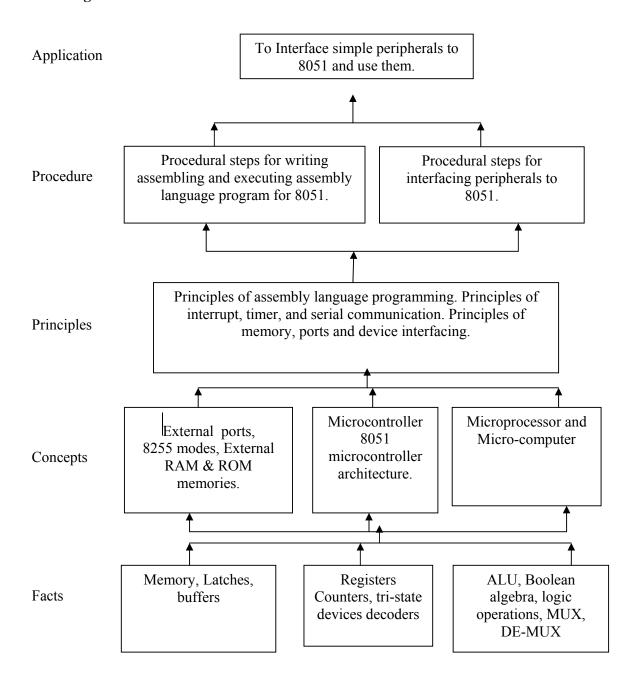
The student will gain the knowledge of peripheral interfacing and programming them. Microcontroller is in built element of embedded system. The subject will help the students to study concepts of embedded system. It will also help to understand design of simple microcontroller systems.

#### General Objectives.

Students will able to:

- ➤ Understand concepts of microcomputer, microprocessor and microcontroller.
- Interface peripherals to microcontroller.
- > Develop logic for assembly language programming.
- ➤ Understand the principles of working of present day microcontroller systems in various fields.

# **Learning Structure:**



**Contents: Theory** 

<b>Topic and Contents</b>		Hours	Marks
<b>Topic 1: Introduction to Microcomputers and Micro</b>	ocontrollers		
Specific Objectives:			
<ul> <li>Distinguish microcomputer, microprocessor, ar</li> </ul>	nd microcontroller		
Contents:			
1.1 Introduction to single board microcomputer.	(Marks 04)		
<ul> <li>Block Diagram of Microcomputer.</li> </ul>			
<ul> <li>Elements of Microcomputer. (Buses, Micropi devices).</li> </ul>	rocessor, memory, I/O	04	10
<ul> <li>Different types of buses: address, Data, and con</li> </ul>			
1.2 Introduction to Microcontroller	(Marks 06)		
<ul> <li>General block diagram of microprocessor and m</li> </ul>			
<ul> <li>Comparison of Microprocessors and Microcontr</li> </ul>			
<ul> <li>Types of architectures - Harvard and Von-neum</li> </ul>			
Selection factors of microcontroller(Architecture			
size, instruction set, memory, and I/O capability	·)		
Topic 2: 8051 Microcontroller			
<ul> <li>Identify Hardware features and internal registers</li> <li>Identify physical difference between external and between different ports</li> </ul>			
Compare different members of 8051 family.			
Contents:		00	1.6
2.1 8051 Architecture	(Marks 10)	08	16
<ul> <li>Features, Architecture, Pin description.</li> </ul>			
<ul> <li>Memory Organisation of 8051</li> </ul>			
2.2 Special Features of 8051	(Marks 06)		
<ul> <li>Boolean Processor, Power saving options- idle a Derivatives of 8051:- 8031, 8751,8952, 89V51F</li> </ul>			
<b>Topic 3: 8051 Instruction set and programming</b>			
Comprehend addressing modes and instruction s			
Develop and realize assembly language program	ns.		
3.1 Addressing modes and instruction set.	(Marks 10)	10	2.4
• Assembler directive- ORG, DB, EQU, END, CO	,	12	24
3.3 Assembly language programming	(Marks 10)		
3.4 Software development cycle- Editor, Assembler,	*		
locater, compiler	(Marks 04)		

Topic 4: Parallel Ports and Serial Communication:		
Comprehend Serial and parallel communication		
Contents:		
4.1 Parallel Port of 8051 (Marks 08)		
I/O port structure & its Programming.	08	16
4.2 Serial Port of 8051		
• Serial Communication-SCON, SBUF (Marks 08)		
Modes of serial communication		
Simple programs for serial communication.		
Topic 5: MCS 51 Interrupt and timers		
Realize Concept of Interrupts, timer, and related SFRs		
➤ Use timers and Interrupts through programs		
Compare interrupts and polling method.		
Contents:		
5.1 8051 Timer/counter (Marks 08)		
Timer / Counter logic and modes	08	16
• Simple programs on timer to generate time delay using polling and		
interrupt method.		
5.2 8051 Interrupts (Marks 08)		
Interrupts and polling.		
• SFR - IE, IP		
Simple programs based on interrupts and polling method		
Topic 6: Memory and I/O interfacing		
Interface I/O devices and memory devices		
Expand memory and I/O		
Contents:		
6.1 Memory Interfacing: (Marks 06)		
Interfacing of External Program and Data Memory		
Address map table	08	18
Linear and absolute decoding techniques		
6.2 I/O Interfacing: (Marks 12)		
8255-Block diagram, operating modes		
• Port expansion with 8255		
Interfacing of LED, keys, Relays, Seven segment display, Stepper		
motor using 8255.		
Total	48	100

## **Practical's:**

Skills to be developed:

#### **Intellectual skill**

- 1. Understand hardware and instruction set.
- 2. Develop assembly programs.

## **Motors skills**

- 1. Handle trainer kits, computer.
- 2. Interface peripherals.

## **List of Practicals:**

1. Understand 8051 development board and tools of keil simulation software.

- 2. Develop and simulate assembly language program for arithmetic operations as addition, subtraction, multiplication, division.
- 3. Develop and simulate assembly language program for Block transfer and Block Exchange with external memory.
- 4. Develop and simulate Assembly Language program for finding smallest/largest numbers and arranging the numbers in ascending/descending order.

# **Practice Experiment and Cross word**

- 5. Develop, simulate and download an assembly language program to generate square and rectangular wave on port pin of 8051 using timer.
- 6. Develop, simulate and download an assembly language program to ON/OFF LED using a key connected at ports of 8051.
- 7. Interface seven segment display to 8051 and develop, simulate an assembly language program to design UP/DOWN counter (using Timer Interrupts).
- 8. Interface stepper motor to 8051 and develop program to rotate motor in clockwise direction.
- 9. Interface 8 bit DAC and ADC to 8051. Develop and download an assembly language program to generate at least two different waveforms using DAC and convert analog data into digital using ADC.
- 10. Develop and simulate an assembly language program for Level controller/Traffic controller

# **Optional**

11. Develop, simulate and download an assembly language program for serial communication with HyperTerminal of windows operating system.

#### **Learning resources:**

#### 1. Books

Sr. No.	Title	Author	Publisher
01	8051 Microcontroller architecture programming & application.	K. J. Ayala	EEE/ Prentice Hall of India
02	The 8051 microcontroller & embedded system.	Mohmad-ali-mazidi, Janice-Gelispe-mazidi, Roline D. Mckinlay	Pearson / Prentice hall
03	Microcontroller principal & application	Ajit Pal	Prentice Hall of India
04	Microcontroller theory & application.	Ajay Deshmukh	Tata McGraw- Hill
05	Microcontroller Architecture, programming, interfacing, & system design	Rajkamal	Pearson
06	8051 Microcontroller Mcs-51 family and its variant.	Satish shaha	Oxford

#### 2. C.D's / PPT's: www.osvn.com

#### 3. Websites:

www.youtubecom www.keil.com www.faqs.org/microcontroller Course Name : Diploma in Instrumentation / Diploma in Instrumentation & Control /

**Diploma in Industrial Electronics** 

Course Code : IC/IS/IE

Semester : Fifth

**Subject Title** : Control System

Subject Code : 17538

#### **Teaching and Examination Scheme:**

Teaching Scheme					Examinati	on Scheme		
TH	TU	PR	PAPER HRS	TH	PR	OR	TW	TOTAL
03		02	03	100	50#		25@	175

#### **NOTE:**

> Two tests each of 25 marks to be conducted as per the schedule given by MSBTE.

> Total of tests marks for all theory subjects are to be converted out of 50 and to be entered in mark sheet under the head Sessional Work (SW).

#### **Rationale:**

Modern civilization is an indication of human Endeavour to control nature's forces and to harness them for the benefit to mankind. The laws of nature are such that everything in this universe is controlled. Control is the process of causing a system variable to take some desired value, known as reference value.

A control system consists of several elements or components connected and operated in such a way as to achieve a desired control in a specific domain of operation of the system. This can be as simple as making the temperature in a room stay at 21°C or as complex as manufacturing an integrated circuit or guiding a spacecraft to Jupiter. In general, all the elements necessary to accomplish the control objective are described by the term control system.

This subject is beneficial for process control variation in any process control industry which equips the students for maintenance and quality analysis.

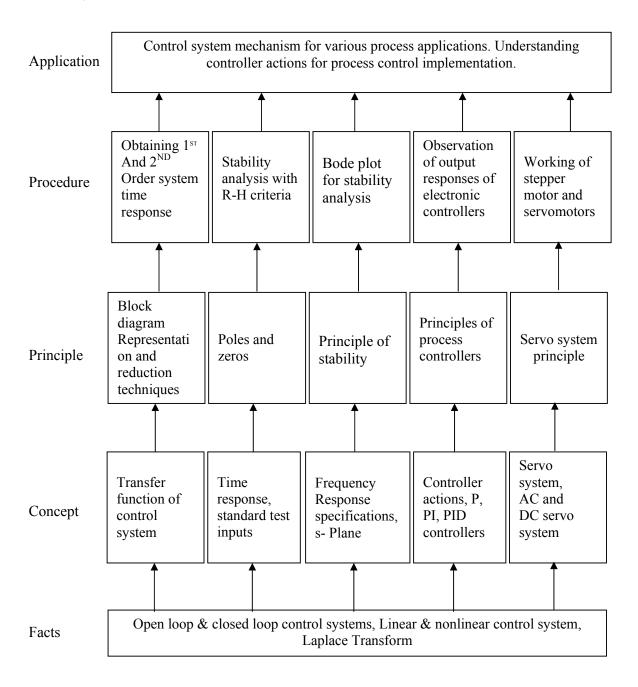
#### **General Objectives:**

The student will be able to:

- 1. Learn the classifications of control system.
- 2. Understand Steady state, time response, and frequency response analysis.
- 3. Learn Stability analysis with RH criteria and Bode plot.
- 4. Understand Servo system and its application.

5. Learn the Process control system and controllers.

# **Learning Structure:**



# Theory:

	<b>Topic and Contents</b>	Hours	Marks
Topic	1: Introduction to the control system		
Specif	ic Objectives:		
	Develop transfer functions		
$\triangleright$	Differentiate between 1 <sup>st</sup> & 2 <sup>nd</sup> order of system		
>	Develop and solve block diagram of control system		
Conte	nts:		
1.1	[8 Marks]		
•	Control system: Definition and practical examples		
•	Classifications: Open loop & closed loop systems – definition, block		
	diagram, practical example and Comparison; Linear and non linear	08	16
	system; Time variant and time invariant systems.		
•	<b>Laplace Transform:</b> Laplace Transform for standard functions		
•	<b>Transfer function:</b> Definition, Derivation of transfer functions for		
	closed loop & open loop control system, Differential equations &		
	Transfer functions of R-C and R-L-C electrical circuits.		
1.2	[8 Marks]		
•	<b>Order of a system:</b> Definition 0, 1, 2 order system, standard		
	equations, simple numericals		
•	Block diagram reduction technique: Need, reduction rules, numerical		
	problems.		
	2: Time -response analysis		
	ic Objectives:		
	Differentiate between transient and steady state responses		
	Appreciate the importance of standard inputs and apply them in		
	analysis of control system		
	Represent poles and zeros in s-plane		
	Analyze 1 <sup>st</sup> & 2 <sup>nd</sup> order control system for step input		
Conte			
2.1	[12 Marks]		
	<b>Time domain analysis</b> : Transient and steady state response		
•	Standard test inputs: Step, ramp, parabolic & impulse: Need of them,	12	24
	significance, and corresponding Laplace representation		
	Poles& zeros: Definition, S-plane representation		
•	<b>First order control system:</b> Analysis for unit step input, Concept of time constant		
	Second order control system: Analysis for unit step input,		
•	Concept, definition & effect of damping		
2.2	[12 Marks]		
	Time response specifications (no derivations)		
•	Tp, Ts, Tr, Td, Mp, e <sub>ss</sub> ; numerical Problems		
•	Steady state analysis: Type 0,1,2 systems, Steady state error & error		
	constants, numerical Problems		
-	3: Stability		
Specif	ic Objectives:	08	16
			10
	Appreciate the importance of stability	1	

<ul> <li>Analyze different types of stability</li> <li>Apply Routh's stability criterion for stability analysis</li> </ul>		
Contents:		
• <b>Stability</b> : Definition of stability, Analysis of Stable, unstable, critically stable & conditionally stable system, Relative stability, Root		
locations in S-plane for stable and unstable systems.		
• Routh's stability criterion: Different cases & conditions (statement		
method), Numerical Problems.		
Topic 4: Frequency Response		
Specific Objectives:		
Specific Objectives.		
➤ List frequency response specifications		
Draw Bode plot		
➤ Analyze stability from Bode plot		
Contents:		
4.1. [4 Marks]		
• Frequency response analysis: Introduction, advantages &	08	10
disadvantages; Frequency response specifications.		
4.2. <b>Bode plot:</b> [6 Marks]		
Need of Bode plot		
• Straight line Magnitude plot		
• Straight line Phase angle plot		
<ul> <li>Bode plot for gain K, poles &amp; zeros at origin, 1<sup>ST</sup> order poles system</li> </ul>		
(1/(as+c)) & zeros		
<ul> <li>Analyze stability from Bode plot using Gain margin and Phase margin.</li> </ul>		
Topic 5: Process Control and Control actions	†	
Specific Objectives:		
➤ Differentiate between different types of Control actions such as P,I & D		
Describe composite controllers such as PI, PD, PID controllers		
Contents:		
Process control system: Block diagram & explanation of each block.		
Control actions:	06	16
<ul> <li>Discontinuous modes: ON-OFF controllers: equation, neutral zone</li> </ul>		
Continuous modes: ON-OFF controllers, equation, neutral zone     Continuous modes: PROPORTIONAL controllers (offset,		
proportional band), INTEGRAL & DERIVATIVE controllers:		
o/p equations, corresponding Laplace Transforms, Response graph		
of P,I & D controllers		
■ Composite controllers: PI, PD, PID controllers- O/P Equations,		
Response, Comparison, Application, Electronic op-amp based		
circuits		
Topic 6: Servo System		
Specific Objectives:		
	06	18
Define servo systems		
Draw the constructional sketches of servo components. servomotor		

Contents:		
6.1. [4 Marks]		
Servo system: Definition, block diagram		
AC & DC servo systems: Concept and principle, Comparison, schematic diagram.		
6.2. <b>Servo components:</b> [14 Marks]		
Draw, describe the working and state the applications of following		
Potentiometer as error detector		
Synchro as error detector		
<ul> <li>Stepper motor- PM &amp; variable reluctance type, comparison of stepper motor with DC servo motor</li> </ul>		
DC servo motor- characteristic, difference from a normal DC motor		
<ul> <li>AC servo motor- characteristic, difference from a normal 2 phase induction motor,</li> </ul>		
Total	48	100

#### Practical:

#### Skills to be developed:

#### **Intellectual Skills**:

- Reading and interpretation of the graph.
- Interpretation of the results from observations and calculations.
- Use of these results for analyzing the problems

#### **Motor Skills:**

- Proper handling of instruments.
- Measuring physical quantities accurately.
- Observe the phenomenon and to list the observations in proper tabular form.
- Adopt proper procedure while performing the experiment.

#### **List of Practicals:**

- 1. Measurement and control of error of angular position of DC Servo system.
- 2. Measurement and control of error of angular position of AC Servo system.
- 3. Characteristics of potentiometer as error detector.
- 4. Characteristics of Synchro as error detector.
- 5. Generate the pulses and measure the speed of stepper motor.
- 6. Step response of first order R-C circuit.
- 7. Step response of first order R-L-C circuit.
- 8. Type 0 system analysis for step, ramp & parabolic inputs.
- 9. Measurement & control of temperature (or any other parameter) with on-off controller.
- 10. Measurement & control of temperature (or any other parameter) with Proportional controller.
- 11. Measurement & control of temperature (or any other parameter) with PI controller.
- 12. Measurement & control of temperature (or any other parameter) with PID controller.

# **Learning Resources:**

# 1. Books:

Sr. No.	Author	Title	Publisher
1	I.J. Nagrath & M. Gopal	Control System Engineering	McGraw-Hill
2	Anand Kumar	Control Systems	РНІ
3	K.R.Varmah	Control Systems	McGraw-Hill
4	K. Ogata	Modern Control Engineering	РНІ
5	C. D. Johnson	Process Control Instrumentation Technology	Prentice hall

# 2. Websites:

www.servosystems.com en.wikipedia.org/wiki/Servomechanism en.wikipedia.org/wiki/PID\_controller Course Name : Diploma in Instrumentation / Diploma in Instrumentation & Control

Course Code : IC/IS Semester : Fifth

**Subject Title** : Analytical Instrumentation

Subject Code : 17539

#### **Teaching and Examination Scheme:**

Tea	ching Sc	heme	Examination Scheme					
TH	TU	PR	PAPER HRS					TOTAL
03		02	03	100			25@	125

#### NOTE:

> Two tests each of 25 marks to be conducted as per the schedule given by MSBTE.

> Total of tests marks for all theory subjects are to be converted out of 50 and to be entered in mark sheet under the head Sessional Work (SW).

#### Rationale:

The area of analytical instrumentation involves a multidisciplinary approach covering instruments used in hospitals for routine clinical analysis, drug and pharmaceutical laboratories, oil refineries and above all for environmental pollution monitoring.

The fundamental knowledge of this subject will enable the student to select proper instrument for analytical application.

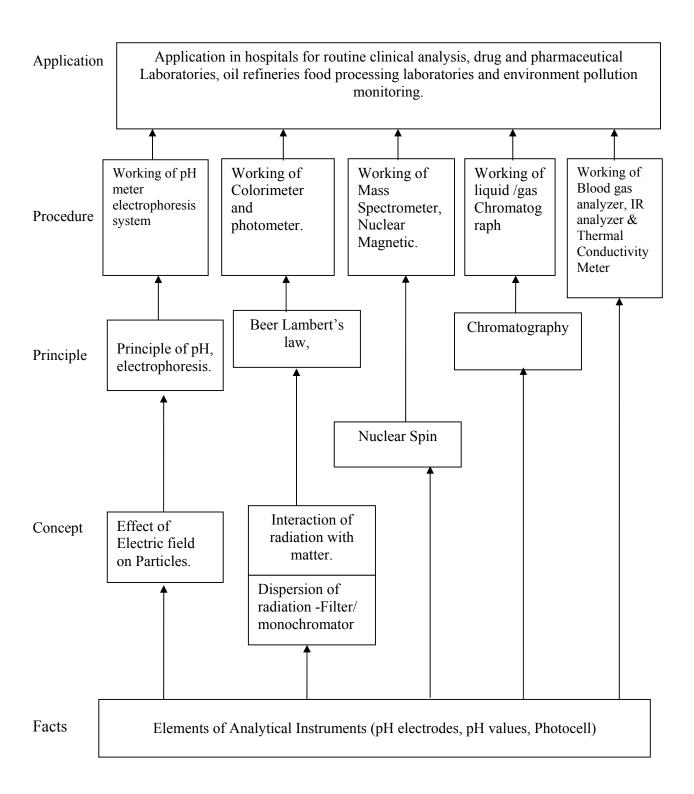
The aim of the subject is to understand the working principle and operation of analytical instruments and their special features.

## **General Objectives:**

Students will able to;

- 1) Understand the principles of analytical instruments.
- 2) Operate the analytical instruments for analysis of different materials.
- 3) Employ knowledge of monitoring systems to control Environmental Pollution.

# **Learning Structure:**



**Contents: Theory** 

Chapter	Topics and Contents	Hours	Marks
01	<ul> <li>Introduction         <ul> <li>Draw block diagram of Analytical Instruments &amp; explain functions of each block.</li> <li>List various laboratory instruments &amp; working principle of each instrument.</li> </ul> </li> <li>Contents         <ul> <li>Elements of Analytical Instrument - Block diagram, Explanation.</li> <li>Laboratory Instruments - pH meter, Principle, Electrodes for pH measurement -Glass electrode and Calomel electrodeconstruction &amp; working, null detector type pH meter.</li> </ul> </li> <li>Electrophoresis - Electrophoresis Apparatus - Paper Electrophoresis, Double beam densitometer-Block diagram, working.</li> </ul>	06	16
02	Colorimeters and Photometers  > State Beer Lambert's law  Differentiate between photometer and spectrophotometer  Draw construction of Flame photometer and explain its principle  Contents  Colorimeter - (Marks 06) Interaction of radiation with matter, Beer Lambert's Law, Principle of colorimetric method and its types - Single – Beam filter photometer, Double- Beam filter photometer, Multi-channel photometer  Spectrophotometer - (Marks 10) Using Prism, Using Grating Flame photometer – Principle, Constructional details of Flame photometer, Atomizer types – Discharge & Integral	08	16
03	Spectrometers  Draw & explain the principle of Mass Spectrometer  Explain use of Mass spectrometer in Chromatographic systems  Explain the basic principle of NMR & its constructional details  List applications of NMR  Contents  Mass Spectrometer - (Marks 08)  Principle, Magnetic deflection (Nier 60 sector)type, Time of flight mass spectrometer, Components of mass spectrometer, Applications - (i) GCMS (ii) LCMS  NMR - (Marks 08)  Principle of NMR, Nuclear spin, Nuclear energy levels, Resonance conditions, NMR absorption and Spectra Chemical shift, Constructional details of NMR spectrometer, Applications of NMR.	08	16
04	Chromatography	08	16

C	<ul> <li>Classify types of chromatography in detail</li> <li>State the principle of Chromatography</li> <li>Draw &amp; explain the block diagram of GC &amp; LC &amp; explain the functions of each block.</li> <li>Contents</li> <li>Principle of chromatography, Classification of Chromatography,</li> <li>Gas Chromatography – Principle, Basic elements of GC</li> </ul>		
	Liquid Chromatography – Principle, Basic elements of LC		
	<ul> <li>Sas Analyzers</li> <li>Measure pH,pCO2,pO2 of the body fluids for equilibrium acid - base balance</li> <li>Draw &amp; explain working of IR gas analyzer</li> <li>Draw &amp; explain working of Thermal conductivity analyzer</li> <li>Contents</li> <li>Blood gas Analyzer - Catheter tip electrode for measurement of pO2 and pCO2, Block diagram of complete blood gas analyzer, working.</li> <li>Infrared gas Analyzer - Principle, Block diagram and working</li> <li>Thermal Conductivity Analyzer using Thermistor - Principle, Block diagram, working</li> </ul>	08	16
	<ul> <li>Environmental Pollution monitoring Instruments</li> <li>Know the types &amp; concentration of gas pollutants</li> <li>Select and use various types of techniques used for measurement of different gas pollutants.</li> <li>Contents</li> <li>Representation of concentration of gases</li> <li>Types and concentration of various gas pollutants</li> <li>Measurement techniques for gas pollutants - Carbon monoxide measurement using Gas chromatography, SO2 measurement using Conductivity method, Nitrogen Oxides measurement using (i) Chemiluminescence (ii) CO Laser, Ozone measurement using Conductivitimeter.</li> </ul>	10	20
	Total	48	100

#### **Practical:**

# **Intellectual Skills:**

- Proper selection of measuring instruments
- Verify the principles, laws, using given instruments under different conditions.
- Interpret the results from observations and calculations.

## **Motor Skills:**

- Proper handling of instruments.
- Apply proper procedure while performing the experiment.

#### **List of Practical:**

- 1. Determine pH of given solutions using pH meter.
- 2. Determining contents of given solution using Flame photometer.
- 3. Measurement of absorbance and transmittance of given solutions using Spectrophotometer.
- 4. Measurement of absorbance and transmittance of given solutions using Colorimeter.

- 5. Measurement of conductivity of a solution using conductivity meter.
- 6. Observe the dispersion of the particles using Electrophoresis.
- 7. Observe the working of Gas chromatography.
- 8. Visit to hospital laboratories / industrial laboratories to understand the working of various analytical equipments.

# **Learning Resources Reference Books:**

Sr. No.	Title	Author	Publisher
01	Handbook of Analytical Instrumentation	R.S.Khandpur	Tata McGraw Hill
02	Analytical Instrumentation	Bela G Liptak	Chilton Bbook Publication
03	Bioinstrumentation	L. Veerakumari	MJP Publishers

#### **Assignments:**

- 1. Describe working of Mass Spectrometer.
- 2. Classify chromatograph & explain GC in detail.
- 3. Draw & explain the working of Complete Blood gas Analyzer.
- 4. Describe the various components of NMR and its industrial & clinical applications.

## List of equipments:

- 1. pH meter
- 2. Flame Photometer
- 3. Spectrophotometer
- 4. IR Conductivity meter
- 5. Thermal Conductivity meter

Course Name : Diploma in Instrumentation / Diploma in Instrumentation & Control

Course Code : IC/IS Semester : Fifth

**Subject Title** : Process Instrumentation

Subject Code : 17540

## **Teaching and Examination Scheme:**

Teaching Scheme					Examinati	on Scheme		
TH	TU	PR	PAPER HRS	TH	PR	OR	TW	TOTAL
03		02	03	100	50#		25@	175

#### NOTE:

> Two tests each of 25 marks to be conducted as per the schedule given by MSBTE.

> Total of tests marks for all theory subjects are to be converted out of 50 and to be entered in mark sheet under the head Sessional Work (SW).

#### Rationale:

In Industrial processes, parameters involved are required to be measured, transmitted, recorded & displayed for efficient functioning of process operations.

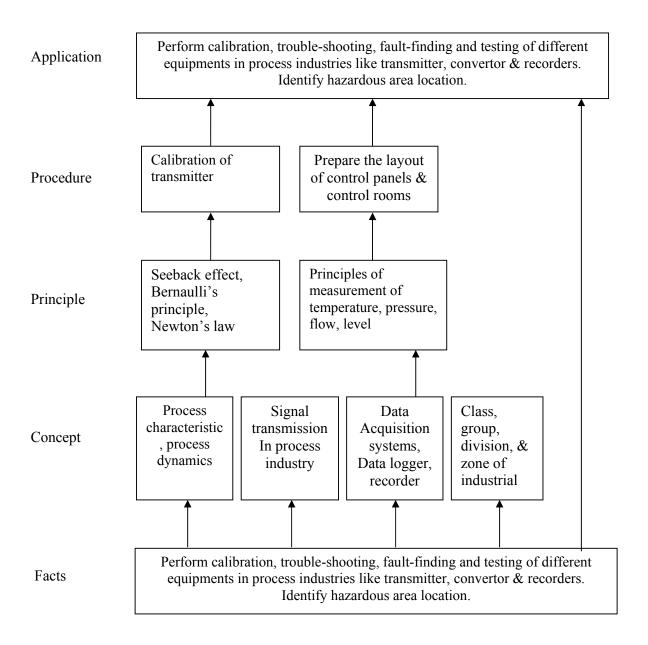
This subject gives a basic understanding about concept, facts, principles & working of various elements of Process Control systems used in industries. The students can use this knowledge to develop competency to work in various Industrial sectors such as project engineering, maintenance, service & calibration departments.

#### **General Objectives:**

The student will be able to:

- 1. Know about Instrumentation applied to small processes.
- 2. Use of process equipments such as transmitter, convertor, DAS and recorder used for process applications.
- 3. Perform calibration of transmitter
- 4. Prepare the layout of control panels & control rooms.

# **Learning Structure**:



# Theory:

Topic and Contents	Hours	Marks
Topic 1: Process Instrumentation System		
Specific Objectives:  > Identify process characteristics and process control system > Classify process loops  Contents:  • Process Control System: Basic concept with example • Process Instrumentation: Concepts, Examples, Benefits • Process Characteristics: Definition & types • Process Dynamic: Definition & types	06	12
<ul> <li>Topic 2: Signal Transmission &amp; Transmitters</li> <li>➤ Know methods of signal transmission in process industry</li> <li>➤ Specify principle and working of different transmitters.</li> <li>Contents:         <ul> <li>Need of signal transmission system</li> <li>Different types of signals transmission system:</li> </ul> </li> <li>Pneumatic transmission system: Standard signal 3-15 psi, Live zero, Flapper Nozzle Mechanism, Pneumatic transmitter: diagram &amp; working.</li> <li>■ Electronic transmission system: Standard signal 4-20mA &amp; 0-10V, Live zero, Electronics transmitter for temperature, flow (DP type) &amp; pressure (force balance type): diagram &amp; working.</li> <li>■ SMART transmitters: Block diagram, explanation, Salient features.</li> <li>■ Digital transmission: Foundation Field bus Architecture, HART communication technique</li> <li>■ Calibration of transmitter: Need, any one technique</li> </ul>	16	24
<ul> <li>Topic 3: Convertors</li> <li>Know methods of signal convertors</li> <li>Compare/ Specify convertors</li> <li>Need of convertors</li> <li>Types of convertors: Current to pressure convertor, Pressure to current convertor, Voltage to current/Current to voltage convertor-diagram and principle of working of each.</li> </ul>	04	12

Topic 4: Control Panels & Control Rooms		
<ul> <li>Compare different types of control panels.</li> <li>Design of control panel &amp; control room</li> <li>Identify enclosures for hazardous location/nonhazardous location</li> <li>Control panels: Need; Types -Flat, Breakfront, Console; Ergonomic consideration, Documents needed to design the control panel</li> <li>Control room environment: Ergonomic considerations, Control room layout.</li> </ul>	06	16
Enclosures: IP classification, NEMA types		
<ul> <li>Topic 5: Data Acquisition System / Data loggers</li> <li>Know methods of DAS/Data logging/Recording</li> <li>Specify DAS/Data logger &amp;Recorder</li> <li>DAS: Need, Types(single channel, multichannel), Block diagram, working &amp; Applications.</li> <li>Data logger: Block diagram, working &amp; Applications.</li> <li>Recorder: Need, Types (Strip Chart, X-Y) Block diagram, working and Applications.</li> </ul>	06	16
<ul> <li>Topic 6: Instrumentation in Hazardous Area</li> <li>Identify hazardous locations</li> <li>Know working of alarm annunciator</li> <li>Write specification of alarm annunciator         <ul> <li>Hazardous area: classification according to the materials,</li> <li>Protection methods- Explosion proofing, Increased safety &amp; Intrinsic safety (Definition, Zener barrier methods). [12]</li> </ul> </li> <li>Alarm annunciator: Types, Operational sequence in different modes. [8]</li> </ul>	10	20
Total	48	100

# **Practical:**

# Skills to be developed:

# **Intellectual Skills**:

- Identify required equipment & Instruments.
- Specify different process Instrumentation equipment

# **Motor Skills:**

- Installation procedure
- Calibration procedure

#### **List of Practicals:**

- 1) Identify the elements of process feedback loop like temperature/pressure/level/flow
- 2) Measurement and transmission of any one process variable using Electronics transmitter.
- 3) Calibration of any one transmitter (temperature, Pressure, DP)
- 4) Verification of various diagnostic features of SMART Transmitter.
- 5) Identify and interpret display devices on different control panels using trainer set up/ in industry.
- 6) Draw control room layout & list out ergonomic considerations.
- 7) Monitoring of various process parameters on DAS/Data Logger system.
- 8) Plot any one process parameter w.r.t time using recorder (strip chart or XY recorder).
- 9) Study of sequence of operations in alarm annunciator.
- 10) Conversion of standard signal using I/P or P/I convertor

# **List of Laboratory Equipment:**

- 1. SMART Transmitter
- 2. DAS/Data logger
- 3. Control panel trainer set up
- 4. Strip chart/ XY recorder
- 5. Alarm annunciator
- 6. 4-20 mA transmitter
- 7. I/P or P/I convertor

## **List of Assignments:**

Visit any one process industry and write a report on it

#### **Learning Resources:**

#### 1. Books:

Sr. No.	Author	Title	Publisher
1	S.K.Singh	Industrial Instrumentation & Control	Mc Graw Hill
2	C.D.Johnson	Process Control Instrumentation Technology	Prentice Hall of India
3	Beta Liptak	Process Control	Chilton Book company
4	Andrew Williams	Process Control	Gulf Publication
5	MMS Anand	Electronics Instruments & Instrumentation Technology	Prentice Hall of India
6	Considine	Process/Industrial instruments & control Handbook	MC Graw Hill

#### 2. Websites:

wikipedia.org/wiki/Instrumentation http://www.pc-education.mcmaster.ca/Instrumentation/go inst.htm Course Name: All Branches of Diploma in Engineering & Technology

Course Code: EJ/EN/ET/EX/EV/IC/IE/IS/MU/DE/ME/PG/PT/AE/CE/CS/CR/ CO/CM/IF/

EE/EP/CH/PS/CD/ED/EI/CV/FE/FG/IU/MH/MI/TX/TC/DC/AU

Semester : Fifth for EJ/EN/ET/EX/EV/IC/IE/IS/MU/DE/ME/PG/PT/AE/CE/CS/CR/

CO/CM/IF/EE/EP/CH/PS/AU and Sixth for CD/MH/IU/CV/FE/FG/MI/

ED/EI/DC/TC/TX

**Subject Title: Behavioural Science** 

Subject Code: 17075

#### **Teaching and Examination Scheme:**

Teac	ching Scl	neme	Examination Scheme					
TH	TU	PR	PAPER HRS	THE PRESENTAL				
01		02		1	1	25 #	25 @	50

#### **Rationale:**

With increased globalization and rapid changing business expectations, employers are looking for wide cluster of skills to cater to the changing demand. Personality traits and soft skills are playing a key role in a student's career in this changing scenario. Corporate houses look for soft skills that supplement hard skills.

Addition of behavioural science in curriculum is intended to enhance the efficiency of a person so that he can contribute to overall growth of organisation. It aims at developing insight into leadership, team building, motivation, interpersonal relationship, problem solving, decision making and aspects of personality in a technician's profile. Addition of the topic of organizational culture will further mould him/ her in the organisational role.

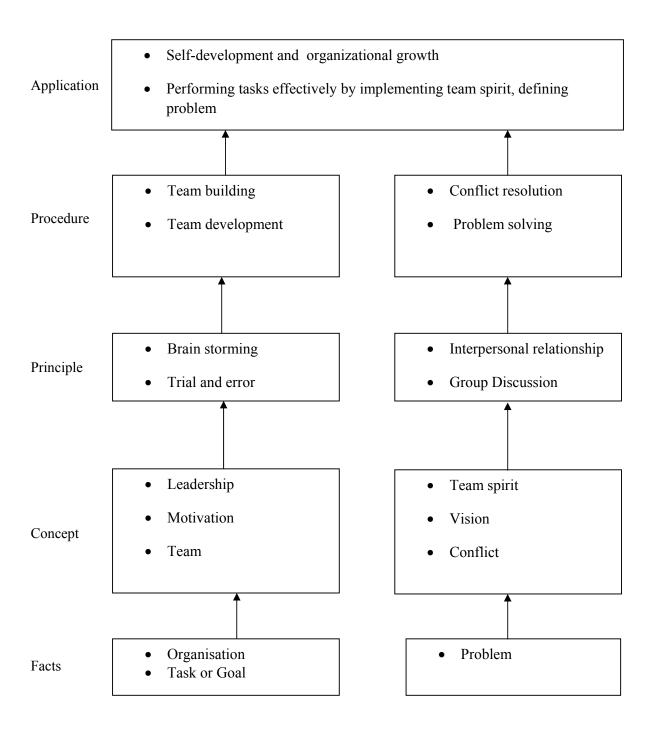
This subject of 'Behavioural Science' provides a broad base in which a technician can develop a successful career in the world of work.

#### **General Objectives:**

After studying this subject, the students will be able to:

- 1. Develop him/her as Team leader.
- 2. Use self-motivation and motivate others.
- 3. Build a team and develop team spirit among the team members.
- 4. Improve the interpersonal relationship skills.
- 5. Learn Problem solving and decision making skills.
- 6. Discuss a particular topic in a group and face the interview.

# **Learning Structure:**



# Theory:

Topic 1: Leadership  1.1 Management Education-History, Development, Importance, Areas of specialization, need and importance of behavioural science  1.2 Meaning and Types of Leaders, Qualities of leader, Examples 1.3 Leadership Definition, importance, leadership in various organizations 1.4 Leadership styles-task -people matrix. Persuasive, Authoritative, Democratic, Delegative Leadership styles. Maturity of followers, situational leadership  Topic 2: Motivation  2.1 Meaning 2.2 Importance of Motivation Furnisci, Extrinsic, Examples 2.3 Types of Motivation-Intrinsic, Extrinsic, Examples 2.4 Maslow's motivation theory- pyramid of needs, individual and industrial applications 2.5 Tips for Motivation  Topic 3: Emotional Intelligence 3.1 Major concepts - emotion, families of emotion, components of emotional expressions 3.2 Emotional intelligence, cognitive intelligence 3.3 Basic emotional competencies  Topic 4: Team Building 4.1 Team-Need, Definition, Difference between group and team 4.2 Characteristics of a good team 4.3 Steps in team formation- forming, norming, storming, performing, adjourning 4.4 Roles of team members 4.5 Characteristics of a good team member 4.6 Types of teams-Work, mgmt, cross functional, quality circle, self-managed team  Topic 5: Conflict Resolution 5.1 Definition, types (interpersonal, intrapersonal, groups), indicators of conflicts 5.2 Sources of conflict resolution 5.3 Skills for conflict resolution 5.4 Steps in conflict management -Mapping of conflict, negotiation- steps in negotiation, 5.5 Styles of conflict management -Mapping of conflict, negotiation- steps in negotiation, 5.5 Styles of conflict management -Olaborating, competing, cooperating, avoiding, compromising  Topic 6: Decision Making 6.1 Importance of decision making 6.2 Definition Characteristics of good decision		<b>Topic and Contents</b>	Hours
specialization, need and importance of behavioural science  1.2 Meaning and Types of Leaders, Qualities of leader, Examples  1.3 Leadership Definition, importance, leadership in various organizations  1.4 Leadership styles-task -people matrix. Persuasive, Authoritative, Democratic, Delegative Leadership styles. Maturity of followers, situational leadership  Topic 2: Motivation  2.1 Meaning 2.2 Importance of Motivation 2.3 Types of Motivation- Intrinsic, Extrinsic, Examples 2.4 Maslow's motivation theory- pyramid of needs, individual and industrial applications 2.5 Tips for Motivation  Topic 3: Emotional Intelligence 3.1 Major concepts - emotion, families of emotion, components of emotional expressions 3.2 Emotional intelligence, cognitive intelligence 3.3 Basic emotional competencies  Topic 4: Team Building 4.1 Team- Need, Definition, Difference between group and team 4.2 Characteristics of a good team 4.3 Steps in team formation- forming, norming, storming, performing, adjourning 4.4 Roles of team members 4.5 Characteristics of a good team member 4.6 Types of teams-Work, mgmt, cross functional, quality circle, self-managed team  Topic 5: Conflict Resolution 5.1 Definition, types (interpersonal, intrapersonal, groups), indicators of conflicts 5.2 Sources of conflict - ego, poorly defined authority and responsibility, power, interests, greed, difference in value system, complex work situations 5.3 Skills for conflict resolution 5.4 Steps in conflict management -Mapping of conflict, negotiation- steps in negotiation, 5.5 Styles of conflict management -Mapping of conflict, negotiation- steps in negotiation, 5.5 Styles of conflict management collaborating, competing, cooperating, avoiding, compromising  Topic 6: Decision Making 6.1 Importance of decision making 6.2 Definition Characteristics of good decision	Top		
1.3 Leadership- Definition, importance, leadership in various organizations 1.4 Leadership styles-task -people matrix. Persuasive, Authoritative, Democratic, Delegative Leadership styles. Maturity of followers, situational leadership  7 Dopic 2: Motivation 2.1 Meaning 2.2 Importance of Motivation 2.3 Types of Motivation- Intrinsic, Extrinsic, Examples 2.4 Maslow's motivation theory- pyramid of needs, individual and industrial applications 2.5 Tips for Motivation  7 Dopic 3: Emotional Intelligence 3.1 Major concepts - emotion, families of emotion, components of emotional expressions 3.2 Emotional intelligence, cognitive intelligence 3.3 Basic emotional competencies  7 Dopic 4: Team Building 4.1 Team- Need, Definition, Difference between group and team 4.2 Characteristics of a good team 4.3 Steps in team formation- forming, norming, storming, performing, adjourning 4.4 Roles of team members 4.5 Characteristics of a good team member 4.6 Types of teams-Work, mgmt, cross functional, quality circle, self-managed team  7 Dopic 5: Conflict Resolution 5.1 Definition, types (interpersonal, intrapersonal, groups), indicators of conflicts 5.2 Sources of conflict - ego, poorly defined authority and responsibility, power, interests, greed, difference in value system, complex work situations 5.3 Skills for conflict management -Mapping of conflict, negotiation- steps in negotiation, 5.4 Steps in conflict management -collaborating, competing, cooperating, avoiding, compromising  7 Dopic 6: Decision Making 6.1 Importance of decision making 6.2 Definition Characteristics of good decision			
1.4 Leadership styles-task -people matrix. Persuasive, Authoritative, Democratic, Delegative Leadership styles. Maturity of followers, situational leadership  Topic 2: Motivation 2.1 Meaning 2.2 Importance of Motivation 2.3 Types of Motivation Intrinsic, Extrinsic, Examples 2.4 Maslow's motivation theory- pyramid of needs, individual and industrial applications 2.5 Tips for Motivation  Topic 3: Emotional Intelligence 3.1 Major concepts - emotion, families of emotion, components of emotional expressions 3.2 Emotional intelligence, cognitive intelligence 3.3 Basic emotional competencies  Topic 4: Team Building 4.1 Team- Need, Definition, Difference between group and team 4.2 Characteristics of a good team 4.3 Steps in team formation- forming, norming, storming, performing, adjourning 4.4 Roles of team members 4.5 Characteristics of a good team member 4.6 Types of teams-Work, mgmt, cross functional, quality circle, self-managed team  Topic 5: Conflict Resolution 5.1 Definition, types (interpersonal, intrapersonal, groups), indicators of conflicts 5.2 Sources of conflict - ego, poorly defined authority and responsibility, power, interests, greed, difference in value system, complex work situations 5.3 Skills for conflict management -Mapping of conflict, negotiation- steps in negotiation, 5.4 Steps in conflict management -Mapping of conflict, negotiation- steps in negotiation, 5.5 Styles of conflict management -collaborating, competing, cooperating, avoiding, compromising  Topic 6: Decision Making 6.1 Importance of decision making 6.2 Definition Characteristics of good decision	1.2	Meaning and Types of Leaders, Qualities of leader, Examples	02
Delegative Leadership styles. Maturity of followers, situational leadership  Topic 2: Motivation 2.1 Meaning 2.2 Importance of Motivation 2.3 Types of Motivation- Intrinsic, Extrinsic, Examples 2.4 Maslow's motivation theory- pyramid of needs, individual and industrial applications 2.5 Tips for Motivation  Topic 3: Emotional Intelligence 3.1 Major concepts - emotion, families of emotion, components of emotional expressions 3.2 Emotional intelligence, cognitive intelligence 3.3 Basic emotional competencies  Topic 4: Team Building 4.1 Team- Need, Definition, Difference between group and team 4.2 Characteristics of a good team 4.3 Steps in team formation- forming, norming, storming, performing, adjourning 4.4 Roles of team members 4.5 Characteristics of a good team member 4.6 Types of teams-Work, mgmt, cross functional, quality circle, self-managed team  Topic 5: Conflict Resolution 5.1 Definition, types (interpersonal, intrapersonal, groups), indicators of conflicts 5.2 Sources of conflict - ego, poorly defined authority and responsibility, power, interests, greed, difference in value system, complex work situations 5.3 Skills for conflict management - Mapping of conflict, negotiation- steps in negotiation, 5.5 Styles of conflict management - collaborating, competing, cooperating, avoiding, compromising  Topic 6: Decision Making 6.1 Importance of decision making 6.2 Definition Characteristics of good decision	1.3	Leadership- Definition, importance, leadership in various organizations	
Topic 2: Motivation  2.1 Meaning 2.2 Importance of Motivation 2.3 Types of Motivation- Intrinsic, Extrinsic, Examples 2.4 Maslow's motivation theory- pyramid of needs, individual and industrial applications 2.5 Tips for Motivation  Topic 3: Emotional Intelligence 3.1 Major concepts - emotion, families of emotion, components of emotional expressions 3.2 Emotional intelligence, cognitive intelligence 3.3 Basic emotional competencies  Topic 4: Team Building 4.1 Team- Need, Definition, Difference between group and team 4.2 Characteristics of a good team 4.3 Steps in team formation- forming, norming, storming, performing, adjourning 4.4 Roles of team members 4.5 Characteristics of a good team member 4.6 Types of teams-Work, mgmt, cross functional, quality circle, self-managed team  Topic 5: Conflict Resolution 5.1 Definition, types (interpersonal, intrapersonal, groups), indicators of conflicts 5.2 Sources of conflict - ego, poorly defined authority and responsibility, power, interests, greed, difference in value system, complex work situations 5.3 Skills for conflict management - Mapping of conflict, negotiation- steps in negotiation, 5.5 Styles of conflict management - collaborating, competing, cooperating, avoiding, compromising  Topic 6: Decision Making 6.1 Importance of decision making 6.2 Definition Characteristics of good decision	1.4	Leadership styles-task -people matrix. Persuasive, Authoritative, Democratic,	
2.1 Meaning 2.2 Importance of Motivation 2.3 Types of Motivation- Intrinsic, Extrinsic, Examples 2.4 Maslow's motivation theory- pyramid of needs, individual and industrial applications 2.5 Tips for Motivation  Topic 3: Emotional Intelligence 3.1 Major concepts - emotion, families of emotion, components of emotional expressions 3.2 Emotional intelligence, cognitive intelligence 3.3 Basic emotional competencies  Topic 4: Team Building 4.1 Team- Need, Definition, Difference between group and team 4.2 Characteristics of a good team 4.3 Steps in team formation- forming, norming, storming, performing, adjourning 4.4 Roles of team members 4.5 Characteristics of a good team member 4.6 Types of teams-Work, mgmt, cross functional, quality circle, self-managed team  Topic 5: Conflict Resolution 5.1 Definition, types (interpersonal, intrapersonal, groups), indicators of conflicts 5.2 Sources of conflict - ego, poorly defined authority and responsibility, power, interests, greed, difference in value system, complex work situations 5.3 Skills for conflict management - Mapping of conflict, negotiation- steps in negotiation, 5.4 Steps in conflict management - Collaborating, competing, cooperating, avoiding, compromising  Topic 6: Decision Making 6.1 Importance of decision making 6.2 Definition Characteristics of good decision		Delegative Leadership styles. Maturity of followers, situational leadership	
2.2 Importance of Motivation 2.3 Types of Motivation-Intrinsic, Extrinsic, Examples 2.4 Maslow's motivation theory- pyramid of needs, individual and industrial applications 2.5 Tips for Motivation 2.6 Tips for Motivation 2.7 Topic 3: Emotional Intelligence 3.1 Major concepts - emotion, families of emotion, components of emotional expressions 3.2 Emotional intelligence, cognitive intelligence 3.3 Basic emotional competencies 3.4 Team Building 4.1 Team-Need, Definition, Difference between group and team 4.2 Characteristics of a good team 4.3 Steps in team formation- forming, norming, storming, performing, adjourning 4.4 Roles of team members 4.5 Characteristics of a good team member 4.6 Types of teams-Work, mgmt, cross functional, quality circle, self-managed team  Topic 5: Conflict Resolution 5.1 Definition, types (interpersonal, intrapersonal, groups), indicators of conflicts 5.2 Sources of conflict - ego, poorly defined authority and responsibility, power, interests, greed, difference in value system, complex work situations 5.3 Skills for conflict resolution 5.4 Steps in conflict management -Mapping of conflict, negotiation- steps in negotiation, 5.5 Styles of conflict management- collaborating, competing, cooperating, avoiding, compromising  Topic 6: Decision Making 6.1 Importance of decision making 6.2 Definition Characteristics of good decision	_		
2.3 Types of Motivation- Intrinsic, Extrinsic, Examples 2.4 Maslow's motivation theory- pyramid of needs, individual and industrial applications 2.5 Tips for Motivation  Topic 3: Emotional Intelligence 3.1 Major concepts - emotion, families of emotion, components of emotional expressions 3.2 Emotional intelligence, cognitive intelligence 3.3 Basic emotional competencies  Topic 4: Team Building 4.1 Team- Need, Definition, Difference between group and team 4.2 Characteristics of a good team 4.3 Steps in team formation- forming, norming, storming, performing, adjourning 4.4 Roles of team members 4.5 Characteristics of a good team member 4.6 Types of teams-Work, mgmt, cross functional, quality circle, self-managed team  Topic 5: Conflict Resolution 5.1 Definition, types (interpersonal, intrapersonal, groups), indicators of conflicts 5.2 Sources of conflict - ego, poorly defined authority and responsibility, power, interests, greed, difference in value system, complex work situations 5.3 Skills for conflict management - Mapping of conflict, negotiation- steps in negotiation, 5.4 Styles of conflict management - collaborating, competing, cooperating, avoiding, compromising  Topic 6: Decision Making 6.1 Importance of decision making 6.2 Definition Characteristics of good decision		· ·	
2.4 Maslow's motivation theory- pyramid of needs, individual and industrial applications  2.5 Tips for Motivation  Topic 3: Emotional Intelligence 3.1 Major concepts - emotion, families of emotion, components of emotional expressions 3.2 Emotional intelligence, cognitive intelligence 3.3 Basic emotional competencies  Topic 4: Team Building 4.1 Team- Need, Definition, Difference between group and team 4.2 Characteristics of a good team 4.3 Steps in team formation- forming, norming, storming, performing, adjourning 4.4 Roles of team members 4.5 Characteristics of a good team member 4.6 Types of teams-Work, mgmt, cross functional, quality circle, self-managed team  Topic 5: Conflict Resolution 5.1 Definition, types (interpersonal, intrapersonal, groups), indicators of conflicts 5.2 Sources of conflict - ego, poorly defined authority and responsibility, power, interests, greed, difference in value system, complex work situations 5.3 Skills for conflict management -Mapping of conflict, negotiation- steps in negotiation, 5.5 Styles of conflict management- collaborating, competing, cooperating, avoiding, compromising  Topic 6: Decision Making 6.1 Importance of decision making 6.2 Definition Characteristics of good decision		_	
applications  2.5 Tips for Motivation  Topic 3: Emotional Intelligence 3.1 Major concepts - emotion, families of emotion, components of emotional expressions 3.2 Emotional intelligence, cognitive intelligence 3.3 Basic emotional competencies  Topic 4: Team Building 4.1 Team- Need, Definition, Difference between group and team 4.2 Characteristics of a good team 4.3 Steps in team formation- forming, norming, storming, performing, adjourning 4.4 Roles of team members 4.5 Characteristics of a good team member 4.6 Types of teams-Work, mgmt, cross functional, quality circle, self-managed team  Topic 5: Conflict Resolution 5.1 Definition, types (interpersonal, intrapersonal, groups), indicators of conflicts 5.2 Sources of conflict - ego, poorly defined authority and responsibility, power, interests, greed, difference in value system, complex work situations 5.3 Skills for conflict management -Mapping of conflict, negotiation- steps in negotiation, 5.5 Styles of conflict management- collaborating, competing, cooperating, avoiding, compromising  Topic 6: Decision Making 6.1 Importance of decision making 6.2 Definition Characteristics of good decision	2.3	Types of Motivation- Intrinsic, Extrinsic, Examples	02
Topic 3: Emotional Intelligence 3.1 Major concepts - emotion, families of emotion, components of emotional expressions 3.2 Emotional intelligence, cognitive intelligence 3.3 Basic emotional competencies  Topic 4: Team Building 4.1 Team- Need, Definition, Difference between group and team 4.2 Characteristics of a good team 4.3 Steps in team formation- forming, norming, storming, performing, adjourning 4.4 Roles of team members 4.5 Characteristics of a good team member 4.6 Types of teams-Work, mgmt, cross functional, quality circle, self-managed team  Topic 5: Conflict Resolution 5.1 Definition, types (interpersonal, intrapersonal, groups), indicators of conflicts 5.2 Sources of conflict - ego, poorly defined authority and responsibility, power, interests, greed, difference in value system, complex work situations 5.3 Skills for conflict resolution 5.4 Steps in conflict management -Mapping of conflict, negotiation- steps in negotiation, 5.5 Styles of conflict management- collaborating, competing, cooperating, avoiding, compromising  Topic 6: Decision Making 6.1 Importance of decision making 6.2 Definition Characteristics of good decision	2.4		
Topic 3: Emotional Intelligence 3.1 Major concepts - emotion, families of emotion, components of emotional expressions 3.2 Emotional intelligence, cognitive intelligence 3.3 Basic emotional competencies  Topic 4: Team Building 4.1 Team- Need, Definition, Difference between group and team 4.2 Characteristics of a good team 4.3 Steps in team formation- forming, norming, storming, performing, adjourning 4.4 Roles of team members 4.5 Characteristics of a good team member 4.6 Types of teams-Work, mgmt, cross functional, quality circle, self-managed team  Topic 5: Conflict Resolution 5.1 Definition, types (interpersonal, intrapersonal, groups), indicators of conflicts 5.2 Sources of conflict - ego, poorly defined authority and responsibility, power, interests, greed, difference in value system, complex work situations 5.3 Skills for conflict resolution 5.4 Steps in conflict management -Mapping of conflict, negotiation- steps in negotiation, 5.5 Styles of conflict management- collaborating, competing, cooperating, avoiding, compromising  Topic 6: Decision Making 6.1 Importance of decision making 6.2 Definition Characteristics of good decision		**	
3.1 Major concepts - emotion, families of emotion, components of emotional expressions  3.2 Emotional intelligence, cognitive intelligence  3.3 Basic emotional competencies  Topic 4: Team Building  4.1 Team- Need, Definition, Difference between group and team  4.2 Characteristics of a good team  4.3 Steps in team formation- forming, norming, storming, performing, adjourning  4.4 Roles of team members  4.5 Characteristics of a good team member  4.6 Types of teams-Work, mgmt, cross functional, quality circle, self-managed team  Topic 5: Conflict Resolution  5.1 Definition, types (interpersonal, intrapersonal, groups), indicators of conflicts  5.2 Sources of conflict - ego, poorly defined authority and responsibility, power, interests, greed, difference in value system, complex work situations  5.3 Skills for conflict resolution  5.4 Steps in conflict management -Mapping of conflict, negotiation- steps in negotiation,  5.5 Styles of conflict management- collaborating, competing, cooperating, avoiding, compromising  Topic 6: Decision Making  6.1 Importance of decision making  6.2 Definition Characteristics of good decision	2.5	Tips for Motivation	
expressions 3.2 Emotional intelligence, cognitive intelligence 3.3 Basic emotional competencies  Topic 4: Team Building 4.1 Team- Need, Definition, Difference between group and team 4.2 Characteristics of a good team 4.3 Steps in team formation- forming, norming, storming, performing, adjourning 4.4 Roles of team members 4.5 Characteristics of a good team member 4.6 Types of teams-Work, mgmt, cross functional, quality circle, self-managed team  Topic 5: Conflict Resolution 5.1 Definition, types (interpersonal, intrapersonal, groups), indicators of conflicts 5.2 Sources of conflict - ego, poorly defined authority and responsibility, power, interests, greed, difference in value system, complex work situations 5.3 Skills for conflict management -Mapping of conflict, negotiation- steps in negotiation, 5.4 Steps in conflict management- collaborating, competing, cooperating, avoiding, compromising  Topic 6: Decision Making 6.1 Importance of decision making 6.2 Definition Characteristics of good decision	Top	ic 3: Emotional Intelligence	
3.2 Emotional intelligence, cognitive intelligence 3.3 Basic emotional competencies  Topic 4: Team Building 4.1 Team-Need, Definition, Difference between group and team 4.2 Characteristics of a good team 4.3 Steps in team formation- forming, norming, storming, performing, adjourning 4.4 Roles of team members 4.5 Characteristics of a good team member 4.6 Types of teams-Work, mgmt, cross functional, quality circle, self-managed team  Topic 5: Conflict Resolution 5.1 Definition, types (interpersonal, intrapersonal, groups), indicators of conflicts 5.2 Sources of conflict - ego, poorly defined authority and responsibility, power, interests, greed, difference in value system, complex work situations 5.3 Skills for conflict resolution 5.4 Steps in conflict management -Mapping of conflict, negotiation- steps in negotiation, 5.5 Styles of conflict management- collaborating, competing, cooperating, avoiding, compromising  Topic 6: Decision Making 6.1 Importance of decision making 6.2 Definition Characteristics of good decision	3.1		
3.3 Basic emotional competencies  Topic 4: Team Building 4.1 Team- Need, Definition, Difference between group and team 4.2 Characteristics of a good team 4.3 Steps in team formation- forming, norming, storming, performing, adjourning 4.4 Roles of team members 4.5 Characteristics of a good team member 4.6 Types of teams-Work, mgmt, cross functional, quality circle, self-managed team  Topic 5: Conflict Resolution 5.1 Definition, types (interpersonal, intrapersonal, groups), indicators of conflicts 5.2 Sources of conflict - ego, poorly defined authority and responsibility, power, interests, greed, difference in value system, complex work situations 5.3 Skills for conflict management - Mapping of conflict, negotiation- steps in negotiation, 5.4 Steps in conflict management- collaborating, competing, cooperating, avoiding, compromising  Topic 6: Decision Making 6.1 Importance of decision making 6.2 Definition Characteristics of good decision		expressions	02
Topic 4: Team Building  4.1 Team- Need, Definition, Difference between group and team  4.2 Characteristics of a good team  4.3 Steps in team formation- forming, norming, storming, performing, adjourning  4.4 Roles of team members  4.5 Characteristics of a good team member  4.6 Types of teams-Work, mgmt, cross functional, quality circle, self-managed team  Topic 5: Conflict Resolution  5.1 Definition, types (interpersonal, intrapersonal, groups), indicators of conflicts  5.2 Sources of conflict - ego, poorly defined authority and responsibility, power, interests, greed, difference in value system, complex work situations  5.3 Skills for conflict resolution  5.4 Steps in conflict management -Mapping of conflict, negotiation- steps in negotiation,  5.5 Styles of conflict management- collaborating, competing, cooperating, avoiding, compromising  Topic 6: Decision Making  6.1 Importance of decision making  6.2 Definition Characteristics of good decision			
4.1 Team- Need, Definition, Difference between group and team 4.2 Characteristics of a good team 4.3 Steps in team formation- forming, norming, storming, performing, adjourning 4.4 Roles of team members 4.5 Characteristics of a good team member 4.6 Types of teams-Work, mgmt, cross functional, quality circle, self-managed team  Topic 5: Conflict Resolution 5.1 Definition, types (interpersonal, intrapersonal, groups), indicators of conflicts 5.2 Sources of conflict - ego, poorly defined authority and responsibility, power, interests, greed, difference in value system, complex work situations 5.3 Skills for conflict resolution 5.4 Steps in conflict management -Mapping of conflict, negotiation- steps in negotiation, 5.5 Styles of conflict management- collaborating, competing, cooperating, avoiding, compromising  Topic 6: Decision Making 6.1 Importance of decision making 6.2 Definition Characteristics of good decision		<u>^</u>	
4.2 Characteristics of a good team 4.3 Steps in team formation- forming, norming, storming, performing, adjourning 4.4 Roles of team members 4.5 Characteristics of a good team member 4.6 Types of teams-Work, mgmt, cross functional, quality circle, self-managed team  Topic 5: Conflict Resolution 5.1 Definition, types (interpersonal, intrapersonal, groups), indicators of conflicts 5.2 Sources of conflict - ego, poorly defined authority and responsibility, power, interests, greed, difference in value system, complex work situations 5.3 Skills for conflict resolution 5.4 Steps in conflict management -Mapping of conflict, negotiation- steps in negotiation, 5.5 Styles of conflict management- collaborating, competing, cooperating, avoiding, compromising  Topic 6: Decision Making 6.1 Importance of decision making 6.2 Definition Characteristics of good decision	_		
4.3 Steps in team formation- forming, norming, storming, performing, adjourning  4.4 Roles of team members  4.5 Characteristics of a good team member  4.6 Types of teams-Work, mgmt, cross functional, quality circle, self-managed team  Topic 5: Conflict Resolution  5.1 Definition, types (interpersonal, intrapersonal, groups), indicators of conflicts  5.2 Sources of conflict - ego, poorly defined authority and responsibility, power, interests, greed, difference in value system, complex work situations  5.3 Skills for conflict resolution  5.4 Steps in conflict management -Mapping of conflict, negotiation- steps in negotiation,  5.5 Styles of conflict management- collaborating, competing, cooperating, avoiding, compromising  Topic 6: Decision Making  6.1 Importance of decision making  6.2 Definition Characteristics of good decision	4.1		
adjourning  4.4 Roles of team members  4.5 Characteristics of a good team member  4.6 Types of teams-Work, mgmt, cross functional, quality circle, self-managed team  Topic 5: Conflict Resolution  5.1 Definition, types (interpersonal, intrapersonal, groups), indicators of conflicts  5.2 Sources of conflict - ego, poorly defined authority and responsibility, power, interests, greed, difference in value system, complex work situations  5.3 Skills for conflict resolution  5.4 Steps in conflict management -Mapping of conflict, negotiation- steps in negotiation,  5.5 Styles of conflict management- collaborating, competing, cooperating, avoiding, compromising  Topic 6: Decision Making  6.1 Importance of decision making  6.2 Definition Characteristics of good decision	4.2	-	
<ul> <li>4.5 Characteristics of a good team member</li> <li>4.6 Types of teams-Work, mgmt, cross functional, quality circle, self-managed team</li> <li>Topic 5: Conflict Resolution</li> <li>5.1 Definition, types (interpersonal, intrapersonal, groups), indicators of conflicts</li> <li>5.2 Sources of conflict - ego, poorly defined authority and responsibility, power, interests, greed, difference in value system, complex work situations</li> <li>5.3 Skills for conflict resolution</li> <li>5.4 Steps in conflict management -Mapping of conflict, negotiation- steps in negotiation,</li> <li>5.5 Styles of conflict management- collaborating, competing, cooperating, avoiding, compromising</li> <li>Topic 6: Decision Making</li> <li>6.1 Importance of decision making</li> <li>6.2 Definition Characteristics of good decision</li> </ul>	4.3		03
4.6 Types of teams-Work, mgmt, cross functional, quality circle, self-managed team  Topic 5: Conflict Resolution  5.1 Definition, types (interpersonal, intrapersonal, groups), indicators of conflicts  5.2 Sources of conflict - ego, poorly defined authority and responsibility, power, interests, greed, difference in value system, complex work situations  5.3 Skills for conflict resolution  5.4 Steps in conflict management -Mapping of conflict, negotiation- steps in negotiation,  5.5 Styles of conflict management- collaborating, competing, cooperating, avoiding, compromising  Topic 6: Decision Making  6.1 Importance of decision making  6.2 Definition Characteristics of good decision	4.4	Roles of team members	
Topic 5: Conflict Resolution  5.1 Definition, types (interpersonal, intrapersonal, groups), indicators of conflicts  5.2 Sources of conflict - ego, poorly defined authority and responsibility, power, interests, greed, difference in value system, complex work situations  5.3 Skills for conflict resolution  5.4 Steps in conflict management -Mapping of conflict, negotiation- steps in negotiation,  5.5 Styles of conflict management- collaborating, competing, cooperating, avoiding, compromising  Topic 6: Decision Making  6.1 Importance of decision making  6.2 Definition Characteristics of good decision	4.5	Characteristics of a good team member	
Topic 5: Conflict Resolution  5.1 Definition, types (interpersonal, intrapersonal, groups), indicators of conflicts  5.2 Sources of conflict - ego, poorly defined authority and responsibility, power, interests, greed, difference in value system, complex work situations  5.3 Skills for conflict resolution  5.4 Steps in conflict management -Mapping of conflict, negotiation- steps in negotiation,  5.5 Styles of conflict management- collaborating, competing, cooperating, avoiding, compromising  Topic 6: Decision Making  6.1 Importance of decision making  6.2 Definition Characteristics of good decision	4.6		
5.1 Definition, types (interpersonal, intrapersonal, groups), indicators of conflicts  5.2 Sources of conflict - ego, poorly defined authority and responsibility, power, interests, greed, difference in value system, complex work situations  5.3 Skills for conflict resolution  5.4 Steps in conflict management -Mapping of conflict, negotiation- steps in negotiation,  5.5 Styles of conflict management- collaborating, competing, cooperating, avoiding, compromising  Topic 6: Decision Making  6.1 Importance of decision making  6.2 Definition Characteristics of good decision	Top	ic 5: Conflict Resolution	
5.2 Sources of conflict - ego, poorly defined authority and responsibility, power, interests, greed, difference in value system, complex work situations 5.3 Skills for conflict resolution 5.4 Steps in conflict management - Mapping of conflict, negotiation- steps in negotiation, 5.5 Styles of conflict management- collaborating, competing, cooperating, avoiding, compromising  Topic 6: Decision Making 6.1 Importance of decision making 6.2 Definition Characteristics of good decision		Definition, types (interpersonal, intrapersonal, groups), indicators of	
interests, greed, difference in value system, complex work situations  5.3 Skills for conflict resolution  5.4 Steps in conflict management -Mapping of conflict, negotiation- steps in negotiation,  5.5 Styles of conflict management- collaborating, competing, cooperating, avoiding, compromising  Topic 6: Decision Making  6.1 Importance of decision making  6.2 Definition Characteristics of good decision	5.2		
5.3 Skills for conflict resolution 5.4 Steps in conflict management -Mapping of conflict, negotiation- steps in negotiation, 5.5 Styles of conflict management- collaborating, competing, cooperating, avoiding, compromising  Topic 6: Decision Making 6.1 Importance of decision making 6.2 Definition Characteristics of good decision	5.2		
5.4 Steps in conflict management -Mapping of conflict, negotiation- steps in negotiation, 5.5 Styles of conflict management- collaborating, competing, cooperating, avoiding, compromising  Topic 6: Decision Making 6.1 Importance of decision making 6.2 Definition Characteristics of good decision	5 3	, , , ,	03
negotiation,  5.5 Styles of conflict management- collaborating, competing, cooperating, avoiding, compromising  Topic 6: Decision Making  6.1 Importance of decision making 6.2 Definition Characteristics of good decision			
5.5 Styles of conflict management- collaborating, competing, cooperating, avoiding, compromising  Topic 6: Decision Making 6.1 Importance of decision making 6.2 Definition Characteristics of good decision  02			
avoiding, compromising  Topic 6: Decision Making  6.1 Importance of decision making 6.2 Definition Characteristics of good decision  02	5.5		
Topic 6: Decision Making 6.1 Importance of decision making 6.2 Definition Characteristics of good decision  02			
6.1 Importance of decision making 6.2 Definition Characteristics of good decision  02	Ton		
6.2 Definition Characteristics of good decision	_		
			02
		Characteristics of good decision	

6.4	Types of decisions- programmed, non programmed, strategic, tactical,	
	impulsive	
6.5	Group decision making	
6.6	Steps of decision making	
Top	ic 7: Interview Techniques	
7.1	Job search opportunities	
7.2	Development of résumé' and cover letter- essentials of a good résumé',	
	contents of Résumé', layout of résumé', cover letter	
7.3	Group discussion- objectives, do's and don'ts for effective participation, evaluation parameters, suggested topics	02
7.4	Psychometric tests- Aptitude test, guidelines for preparations for aptitude test,	
	Personality test	
7.5	Personal interview-guidelines for preparing for job interviews, common	
	questions	
	Total	16

#### **Practical:**

# Skills to be developed:

#### **Intellectual Skills**:

- Develop ability to find his strengths
- Select proper source of information.
- Follow the technique of time and stress management.
- Set the goal.

#### **Motor Skills:**

- Follow the presentation of body language.
- Work on internet and search for information.
- Prepare slides / transparencies for presentation.

# **List of Assignments:**

01	Case study: Employee motivation and leadership.
02	To build a tower from a given material as a team activity
03	To prepare Jigsaw puzzles (common shapes) from the given jigsaw pieces as a team.
04	Case study on conflict Resolution
05	Assess your style of conflict resolution
06	Decision making activity: of Selection of the best suitable company.
07	Participate in a guided group discussion
08	Assessment of self-aptitude in numerical computation, estimation, data interpretation,
	mechanical, spatial and abstract reasoning
09	Assessment of self-aptitude in Verbal ability and data checking.
10	Development of résumé' and covering letter

Note: Subject teacher shall guide the students in completing the assignments based on above practicals.

# **Learning Resources:**

# **Books:**

Sr. No.	Author	Name of Book	Publication	
1	Subject Experts-MSBTE	Handbook and assignment book on Development of Life Skills-II	MSBTE	
2	Dr. Kumkum Mukherjee	Principles of management and organizational behaviour	Tata McGraw Hill Education Pvt Ltd.	
3	Dr.T.Kalyana Chakravarti Dr.T.Latha Chakravarti	Soft Skills for Managers	Biztantra	
4	Barun K Mitra	Personality Development and soft skills	Oxford University Press	
5	Priyadarshini Patnaik	Group discussion and interview skills	Foundation Books	

Course Name : Electronics Engineering Group

Course Code : ET/EN/EJ/IE/IS/IC/DE/EV/MU/IU/ED/EI

Semester : Fifth for ET/EN/EX/EJ/IE/IS/IC/DE/EV/MU and Sixth for IU/ED/EI

Subject Title : Entrepreneurship Development and Project

Subject Code : 17066

#### **Teaching and Examination Scheme:**

Teaching Scheme					Examination	on Scheme		
TH	TU	PR	PAPER HRS	TH	PR	OR	TW	TOTAL
01		02					25@	25

#### **NOTE:**

> Two practical hours are for project

➤ One theory and one tutorial hours are for Entrepreneurship Development (EDP). Twenty five marks are for term work report prepared under EDP.

#### Rationale:

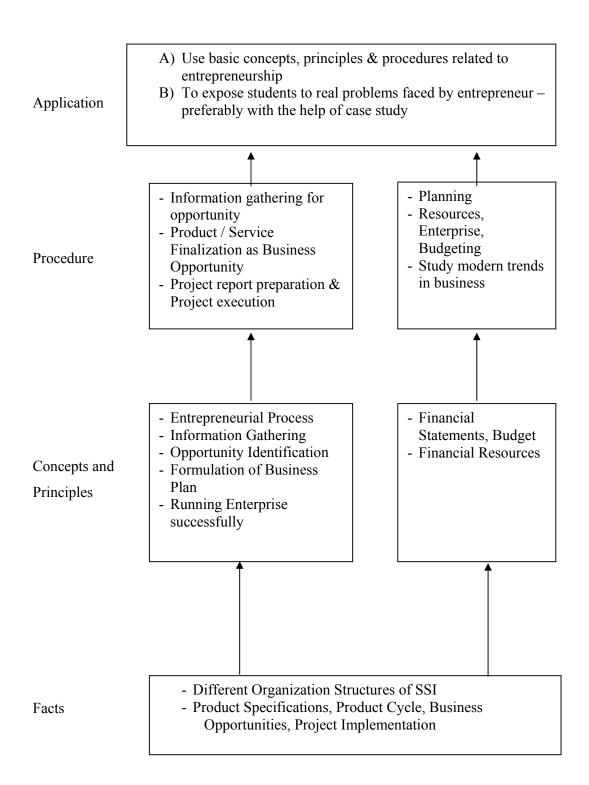
Globalization, liberalization & privatization along with revolution in Information Technology, have thrown up new opportunities that are transforming lives of the masses. Talented and enterprising personalities are exploring such opportunities & translating opportunities into business ventures such as-BPO, Contract Manufacturing, Trading, Service sectors etc. The student community also needs to explore the emerging opportunities. It is therefore necessary to inculcate the entrepreneurial values during their educational tenure. This will help the younger generation in changing their attitude and take the challenging growth oriented tasks instead of waiting for white-collar jobs. The educational institutions should also demonstrate their uniqueness in the creation of enterprising personalities in their colleges. This subject will help in developing the awareness and interest in entrepreneurship and create employment for others.

#### **General Objectives:**

The students will be able to

- 1) Appreciate the concept of Entrepreneurship
- 2) Identify entrepreneurship opportunity.
- 3) Develop entrepreneurial values and attitude.
- 4) Collect and use the information to prepare project report for business venture.
- 5) Develop awareness about enterprise management.

# **Learning Structure:**



#### **Content:**

#### Part A) Industrial Project

Following activities related to project are required to be dealt with, during this semester.

- 1. Form project batches & allot project guide to each batch. (Max. 4 students per batch)
- 2. Each project batch should select topic / problem / work by consulting the guide & / or industry. Topic / Problem / work should be approved by Head of department.
- 3. Each project batch should prepare action plan of project activities & submit the same to respective Guide
- 4. At the end of semester, each project batch should submit the action plan and abstract of the project along with list of materials required if project involves fabrication or other facilities required in other kinds of project.
- 5. Action Plan should be part of the project report.

# Part B) Entrepreneurship Development Theory:

Topic and Contents	Hours
Topic 1: Entrepreneurship, Creativity & Opportunities	
Contents:	
1.1 Concept, Classification & Characteristics of Entrepreneur	03
1.2 Creativity and Risk taking.	03
1.3 Business types and Reforms	
1.4 SWOT Analysis	
Topics 2: Information and Support Systems for Development of	
Entrepreneurship:	
Contents:	
2.1 <b>Information Sources:</b> Information related to project, procedures	
and formalities	03
2.2) Support Systems	
1) Business Planning & Requirements for setting up an SSI	
2) Govt. & Institutional Agencies (Like MSFC, DIC, MSME,	
MCED, MSSIDC, MIDC LEAD BANKS) Statutory Requirements and Agencies.	
Topics 3: Market Assessment and Product feasibility	
Contents:	02
3.1) Marketing -Concept and Importance Market Identification,	02
3.2) Customer need assessment, Market Survey Product feasibility analysis	
Topics 4: Business Finance & Accounts	
4.1) Business Finance: Costing basics, Sources of Finance, Break	
Even Analysis,	03
4.2) Business Accounts: Book Keeping, Financial Statements,	
Financial Ratios and its importance, Concept of Audit,	
Topics 5: Project Report Preparation	
5.1) Business plan: Steps involved from concept to commissioning	
5.2) Project Report	
1) Meaning and Importance	03
2) Components of project report/profile	
5.3) Project Feasibility Study:	
1) Meaning and definition	
2) Technical, Market, Financial feasibility	
<b>Topics 6: Enterprise Management And Modern Trends</b>	
6.1) Enterprise Management: -	02
1) Essential roles of Entrepreneur in managing enterprise	

2) Probable Causes Of Sickness	
6.2) E-Commerce: Concept and process	
6.3) Global Entrepreneur	
Total	16

## **Tutorial:**

Sr. No	Assignments					
1	Assess yourself-are you an entrepreneur?					
2	An Interview with an Entrepreneur.					
3	Feasibility study of a product.					
4	Prepare a Project Report for starting a small scale business.					

# FONT SIZE OF PROJECT REPORT CONTENTS BE AS FOLLOWS:

- 1. MAIN TITLE: 16 BOLD TIMES NEW ROMAN/ ARIAL
- 2. SUB TITLES: 14 BOLD TIMES NEW ROMAN/ ARIAL
- 3. RUNNING MATTER: 12 TIMES NEW ROMAN / ARIAL

Format of the Project report should be designed by the department.

# **Learning Resources:**

## 1) Reference Books:

Sr. No.	Name of Book	Author	Publisher	
1	Entrepreneurship	Trehan	Dream Tech Press	
2	Entrepreneurship 2/e	Rajeev Roy	Oxford University Press	
3	Entrepreneurship and Small Business	Schaper	Wiley India Publication	
4	Entrepreneurship Development	Colombo plan staff college for Technical education.	Tata Mc Graw Hill Publishing co. ltd. New Delhi.	
5	Poornima M. Charantimath	Entrepreneurship Development of Small Business Enterprises	Pearson Education	
6	Entrepreneurship Development	E. Gorden K.Natrajan	Himalaya Publishing. Mumbai	

## 2) VIDEO CASSETTES

No.	SUBJECT	SOURCE
1	Five success Stories of First	EDI STUDY MATERIAL
1	Generation Entrepreneurs	Ahmedabad (Near Village Bhat , Via Ahmadabad
2	Assessing Entrepreneurial	Annicuation (Iveal Village Bliat, Via Anniauation
	Competencies	Airport & Indira Bridge), P.O. Bhat 382428,
2	Business Opportunity Selection and	Gujrat,India P.H. (079) 3969163, 3969153
3	Guidance	Gujiat, india 1 .11. (077) 3707103, 3707133
4	Planning for completion & Growth	E-mail:
<u> </u>	Training for completion & Growth	ediindia@sancharnet.in/olpe@ediindia.org
5	Problem solving-An Entrepreneur skill	
	Trootem sorving rin Entrepreneur sam	Website: http://www.ediindia.org



w.e.f Academic Year 2012-13

Course Name: Diploma in Instrumentation / Diploma in Instrumentation & Control

Course Code : IC/IS
Semester : Fifth

**Subject Title: Professional Practices-III** 

Subject Code: 17068

## **Teaching and Examination Scheme:**

Teaching Scheme					Examinati	on Scheme		
TH	TU	PR	PAPER HRS	TH	PR	OR	TW	TOTAL
		03					50@	50

#### **Rationale:**

Most of the diploma holders are employed in industries. Due to globalization and competition in the industrial and service sectors the selection for the job is based on campus interviews or competitive tests.

While selecting candidates a normal practice adopted is to see general confidence, ability to communicate and attitude, in addition to basic technological concepts.

The purpose of introducing professional practices is to provide opportunity to students to undergo activities, which will enable them to develop confidence. Industrial visits, expert lectures, seminars on technical topics and group discussion are planned in a semester so that there will be increased participation of students in learning process.

#### **Objectives:**

To develop the following skills:

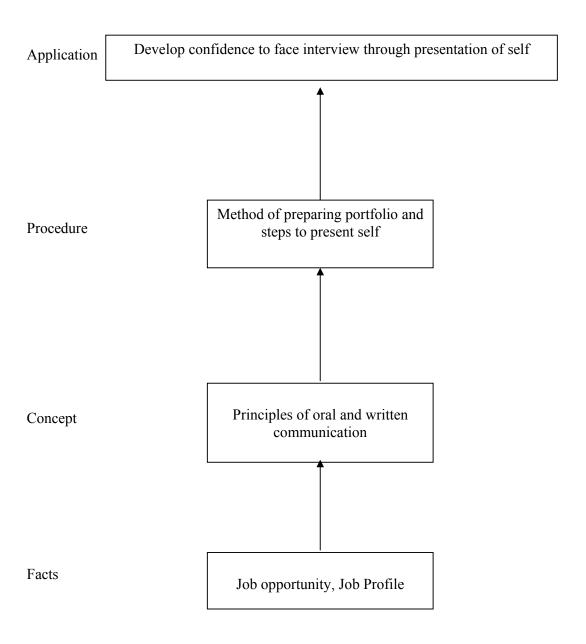
#### **Intellectual Skills:**

- 1. Analyze the information received from different sources.
- 2. Prepare report for given topic.

# **Motor Skills:**

- 1. Present given topic in a seminar.
- 2. Interact with peers to share thoughts.
- 3. Prepare a report on industrial visit, expert lecture.

# **Learning Structure:**



Activity	Name of the Activity				
	Industrial Visits				
	Structured industrial visits be arranged and report of the same should be				
	submitted by the individual student, to form a part of the term work.				
	The industrial visits may be arranged in the following areas / Industries.				
1	i) Chemical industry	16			
	ii) Brushless Motors/ Servo Motor Manufacturing Unit				
	iii) Petro -Chemical industry				
	iv) PLC/DCS industry				
	v) Any other relevant area				
	Lectures by Professional / Industrial Expert to be organized from the				
	following areas.				
	i) DC Brushless motors				
	ii) D.C., A.C. servomotors				
	iii) Solenoids used in hydraulic and pneumatic systems				
2	iv) Motors used in NC and CNC machines	08			
	v) Carrier guidance and interviewing techniques				
	vi) Self- employment				
	vii) Blue tooth technology.				
	viii) Any topic related to social awareness				
	Information search:				
3	Students should prepare report as a part of term work of searching and	06			
	collecting the information regarding their final project/industrial project				
	Group Discussion				
	The students should discuss in a group of six to eight student and write a				
4		08			
	brief report on the same as a part of term work.  The Faculty may suggest the topic for group discussion				
_	Seminar Student will deliver a cominer on technical tonic. The tenic will be on his	10			
5	Student will deliver a seminar on technical topic. The topic will be on his project or new trends in technology or the subject of the Sixth semester				
		10			
	Total	48			

#### OR

# **Industrial Training (Optional)**

- Students who have completed industrial training in summer vacation after 4<sup>th</sup> Semester will be granted exemption for activities related to topic 1 to 4.
- Student shall give seminar on industry training as activity No. 5. of Professional Practices-III.
- These students shall submit report of Industrial training signed and certified by authorities from Industry.
- Evaluation will be done on seminar and report submitted by student.

#### **Note:**

For the students who have undergone industrial training of four weeks duration in the summer vacation of fourth semester will be assessed as follows:

- 1. Industrial Training report duly certified by competent authority in the industry: 30 Marks
- 2. Seminar on industrial training:

20 Marks